

Historian's Workshop October 4, 2021

PNH Charemon Dunham

NADHAL



History Book Timeframe

- One year
- Installation of officers to next installation of officers
- (NO Perfect Book)



Where Do You Get The Information?









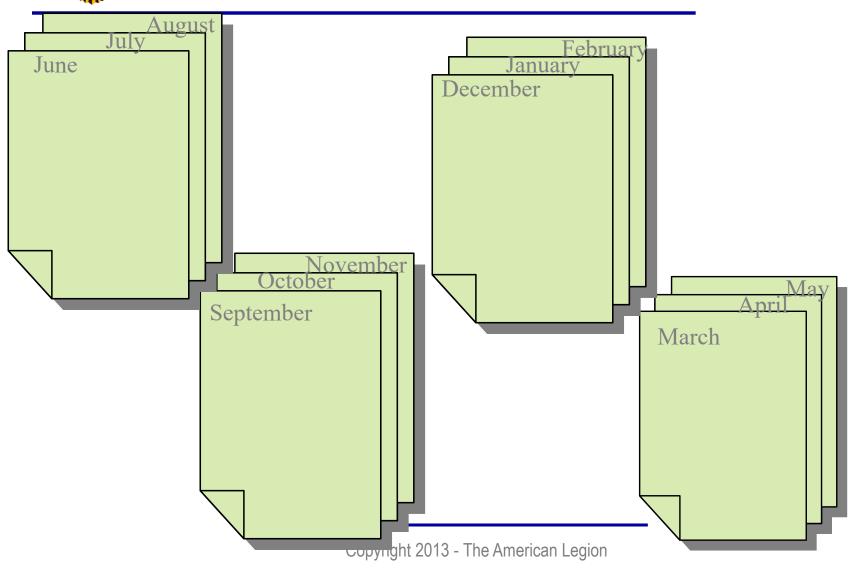




Meeting Minutes



Gather Information Monthly






The Historian Competition

Here are some of the things you need to keep in mind.



Do you know where to find the history book guidelines?



Check for most current version or at www.legion.org



Be Creative

The Judges have optional points that they can award for items that are especially attractive or useful.



Make sure pictures are clear



Crop Pictures

 Avoid Beverages or Cigarettes

• Don't paste too close to center of book.



Use the K.I.S.S theory

- Don't distract the viewer
 - Only three or four photos per event (recommended)
 - Leave Napkins and Matchbooks out
- You can add the "Fluff" back into your book when it's returned from competition.



Make Sure You Follow The Rules

For the Yearbook Contest

The Judging breaks out as follows:



PART 1 – Format – Total 40 Points

COVER (5)

- Size 12 X 15 max.
- Legion Emblem centered
 L to R
- Name and Number of Post
- Volume Number if needed





PART 1 – Format – Total 40 Points

COVER (5)

Not to exceed three (3) inches between front and back cover

Use Spacers to make both sides of book same thickness



Name/Address (3)

Full name and address of

author

 Located in lower left corner

- Neatly typed
- Centered
- 3 x 5 index card





SCRAPBOOK

THE AMERICAN LEGION

MARATHON, WISCONSIN 54448


MAY 1, 2005 - APRIL 30, 2006

BY: DONALD C. SOUTHWORTH

Title Page (5)

• First Page facing the reader

- Centered on Page
- Double spaced or more





Introduction (5)

- Formation of National and Department
- How Post name was selected
- Brief resume of the community
- Post Home information
- Post Officer background






Table of Contents (5)

- Separate units covering programs with page references
- If more than one volume, each volume should have a complete table of

content






Preamble (2)

 Multicolored print is available from Emblem Sales

 Be creative and make your own










Index (10)

Alphabetical index of

- Names
- Places
- Events
- This is at the end of the book
- If more than one volume, each volume should have a complete index





$\mathbf{PART} 1 - Format - 40 Points cont.$

Page Numbering (5)

- Start with Title Page
- Be consistent
 - In location
 - Top or Bottom
- Count all pages even if they are blank
- Blank pages should state "Page intentionally left blank"





PART 2 – Account/Readability 40 Points

Arrangement (20)

Systematic and Logical

Chronological Order



Easy for reader to follow



PART 2 – Account/Readability 40 Points

Identification (10)

- Who (use full proper name)
- What
- Where
- When

Identified Left to Right



Department Commander Charles
Cooney (far right back row) along
with Charter Members of Landt-Thiel
Post 470 Saukville during the
Post's 60th Anniversary celebration
on November 11, 2006



PART 2 – Account/Readability 40 Points

Clear Cut Photo (10)

- Clear and Sharp
- Blurry or Fuzzy will distract
- Proper arrangement





PART 3 – Judges Option/Originality 10 Points

Originality (10)

- Different in Thought
- Different in Presentation





PART 3 Judges Option/Originality - 10 Points cont.

• Items not readily cataloged under other headings

• Features that make the book more useful

• Inaccuracies will have a disqualifying effect



Scoring

- If an item is in the book, you can not give the book a zero (0) for that item
- Except, judges points start at zero



Any Questions About the Yearbook?



NARRATIVES

• Some items are the same as yearbook, others are very different.

• Re-examine the Outline using the Standards as a checklist before submitting your entry.



PART I – Format – Total 40 Points

COVER (5)

- Standard 3 ring binder for 8 ½ x 11 paper
- Legion Emblem
- Name and Number of Post
- Volume Number if needed
- Not to exceed 3 inches
 front to back













Name/Address (3)

- Full name and address of author
- Located in lower left corner
- Neatly typed
- 3 x 5 index card
- Centered



Title Page (5)


- First Page facing the reader
- Centered on Page
- Double spaced or more





Introduction (5)

- Formation of National and Department
- How Post name was selected
- Brief resume of the community
- Post Home information
- Post Officer background








Table of Contents (5)

 Page reference of CHAPTERS and APPENDICES

TABLE OF CONTENTS	
Title Page	
Introduction	ili to x
Author's Notes	v
American Legion - Who we are	vi to vii
Our Heritage	viii
Biographics of Berthold A. Landt and Herbert E. Thiel	ix
Photos of Post Clubhouse	x
Table of Contents	xi to xiv
Preamble to the Constitution of The American Legion	
Chapter 1 – Roster of Officers	5-10
Department Commander, District and County Commanders and Adjutants	7
Post Commander, Post Officers, Executive Committee	8-9
Chapter 2 — Roster of Post Chairs	11-14
Chapter 3 — One Year Post Chronicle	15-50
Chapter 4— Americanism and Children & Youth	51-79
Americanism and Children & Youth Committee	53
Patriotic Observances	54 - 58
Scout of the Year	59
Scout Service Projects	60-61
Eagle Scout Recognition	62-63
Patriotism Essay Contest	65
Youth Baseball	66-67
American Legion Badger Boys State	69-70
Scholastic Awards	71
Chapter 5 - Bingo	73 – 78



$\mathbf{PART I} - \mathbf{Format} - 40 \ \mathbf{Points} \ \mathbf{cont.}$

Preamble (2)

 Multicolored print is available from Emblem Sales

 Be creative and make your own





Index (10)


- Alphabetical index of
 - Names
 - Places
 - Events
- After the APPENDICES





Page Numbering (5)

- Title Page 1 or i
- Introduction 2 or ii
- Table of Content 3 or iii
- Preamble 4 or iv
- The rest using Arabic Numbers





CHAPTERS

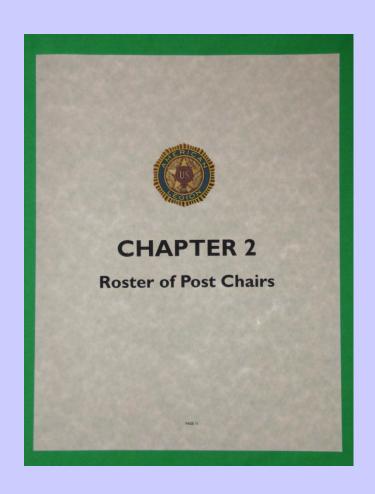
Chapter 1 – Roster of Post Officers





CHAPTERS


Chapter 2 – Roster of Post Chairs







CHAPTERS Chapter 3 – One-Year Post



Chronicle


Use minutes of meeting for information

Performance and sensor services and sensor services and sensor services and sensor services are sensor services and sensor services are sensor services and sensor services are sensor s

No photos or newspaper articles




CHAPTERS Chapter 4 (5, 6, etc.) Programs



Chapters dedicated to individual committees

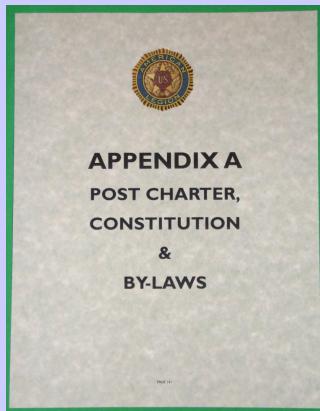
Include photos with captions






APPENDICES Statistical data

after the Chapters before Index Post Constitution and By-Laws





Copyright 2013 - The American Legion



APPENDICES Roster of Past Commanders





APPENDICES


Citations and Awards







APPENDICES News Coverage




This is where news clipping are displayed.





PART II – Graphic Account/ Readability – 30 Points

- Narrative not statistical style
- Pleasing to general reader
- Write in third person
- Chronological / detailed account
- No analysis or interpretation





PART III— Illustration — 10 Points

- Arrangement (5)
 - All photos identified
 - Who (use full proper name)
 - What
 - Where
 - When

Identified Left to Right

- Check for relation to text
- Clear-Cut Photo (5)



PART IV – Judges Option – 10 Points

• Items not cataloged under other headings

Features that make the book more useful

• Inaccuracies will have a disqualifying effect



Don't Forget to Have Fun!

Questions?

Good Luck!



Judging

- Top three books can not be a tie.
- Numbers should reflect who should be 1st, 2nd, 3rd



100th Anniversary

- Website http://centennial.legion.org
- Post histories and pictures on website
- National convention 2018 to Veterans Day 2019







NADHAL

 National Association of Department Historians of the American Legion

- Oct collect \$1 for Christmas greeting for NADHAL fund
- Membership 1 Jan to 31 Dec